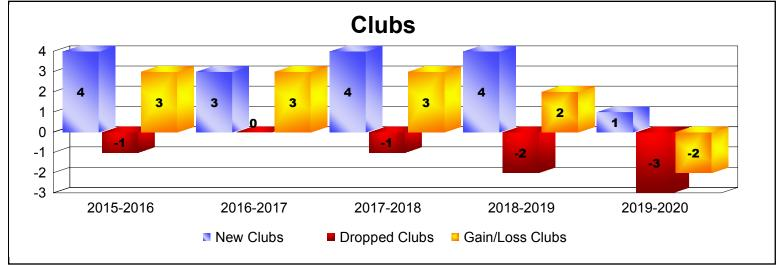
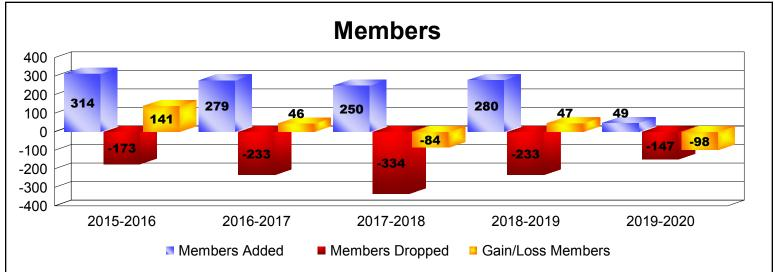
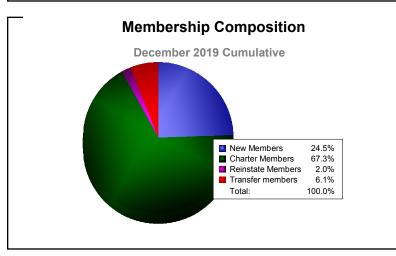
District 118 R

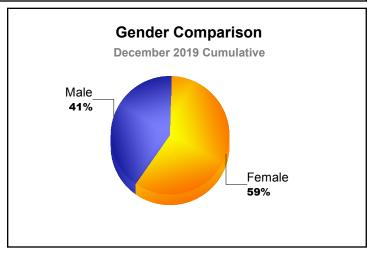
As of December 2019 Cumulative

Year	New Clubs	Dropped Clubs	Gain/ Loss Clubs	New Members	Charter Members	Reinstate Members	Transfer Members	Total Member Added	Total Members Dropped	Gain/ Loss Members
2015-2016	4	-1	3	178	121	4	11	314	-173	141
2016-2017	3	0	3	175	90	8	6	279	-233	46
2017-2018	4	-1	3	130	104	7	9	250	-334	-84
2018-2019	4	-2	2	158	108	4	10	280	-233	47
2019-2020	1	-3	-2	12	33	1	3	49	-147	-98
Average	3	-1	2	131	91	5	8	234	-224	10









MBR0065 Page 1 of 1 1/6/2020 4:32:45AM